

LogiLink

Notebook Security Lock with Combination Code

Art. No.: NBS002

Keep your notebook safe with combination code!

Specification:

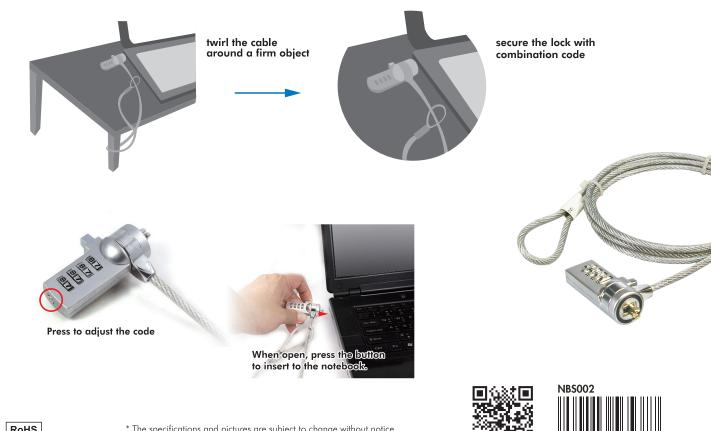
- » Easy for security standard slot
- » Cable color transparent
- » Cable length 1.5 m

Instructions for Use:

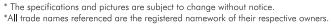
To set your personal combination, follow these steps:

- 1. Push the number-adjusting rod of lock inward (The original number is 0-0-0-0).
- 2. Set your secret combination by turning the dials.
- 3. Decontrol number-adjusting rod and let it to return to the original position.
- 4. Make sure you note your code carefully and check that the lock functions correctly.

If you want to change to a new combination, repeat steps 1-4.












LogiLink

Notebook Security Lock with Combination Code

Art. No.: NBS002



Package Contents: » 1 x Notebook Security Lock

Package Informations:

- » Packing Dimension: 173 x 260 x 25mm
- » Packing Weight: 0.19kg
- » Carton Dimension: 520 x 366 x 285mm
- » Carton Q'ty: 40pcs
- » Carton Weight: 8kg





